

ED Narrator Tool Bar activities

Documentation that is found in the tool bar within the ED Narrator

There have been several pieces of documentation added to the tool bar within the ED Narrator. Some of this documentation contributes minutes to the Facility Charge Calculator, some of it drops supply charges, and some of it replicates existing pieces found in the legacy system.

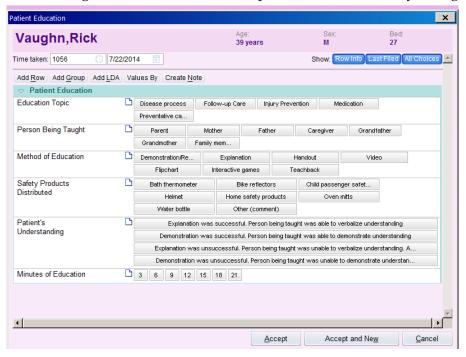


Try It Out

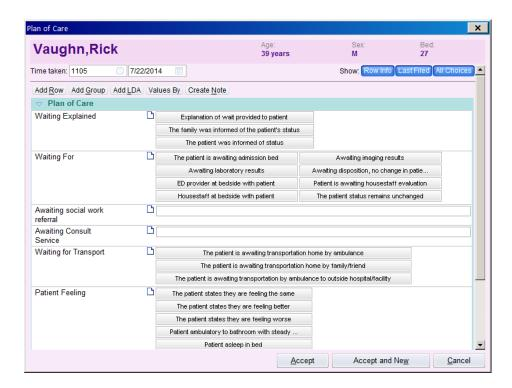
- 1. Open a patient's chart and go to the ED Narrator.
- 2. The tool bar is found in the middle of the screen:



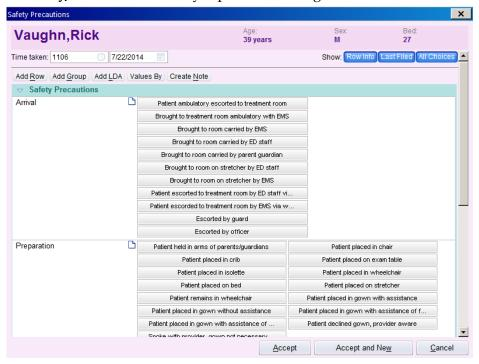
3. The **Patient Education** activity is used to document patient/family education performed outside of the discharge process. For example, triage family education or education about disease process for the patient who is being admitted. It will also drop minutes in the Facility Charge Calculator for nursing care time:



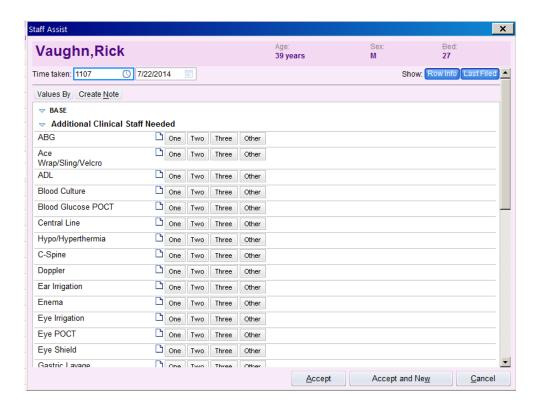
4. The **Plan of Care** activity replicates existing documentation found in the legacy system. It will drop minutes in the Facility Charge Calculator for nursing care time:



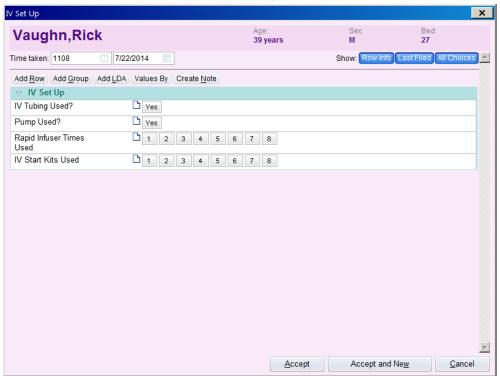
5. The **Safety/Orientation** activity replicates existing documentation in the legacy system:



- 6. The Staff Assist activity documentation will drop minutes in the Facility Charge Calculator.
 - If a nurse/clinical technician performs a procedure that clinically requires the assistance of another clinical staff member, in addition to documenting the procedure in the ED Narrator, this flowsheet should be used to document how much assistance was required. This documentation should be done by the nurse/clinical technician documenting the procedure. This will also drop minutes in the Facility Charge Calculator for Nursing Care Time:



7. The IV Set Up activity drops supply charges:



8. The Burn Care activity drops supply charges:

